

Journal of Applied Research in Plant Protection 13(2): 159-164 (2024)-Research Article

DOI: https://dx.doi.org/10.22034/arpp.2024.17488

#### Peanut stunt virus symptom attenuation is associated with an unusual mutation in the virus

genome

Nemat Sokhandan Bashir<sup> $\square$ </sup>

<sup>1</sup>Department of Plant Protection, Faculty of Agriculture, University of Tabriz, Tabriz, Iran.<sup>22</sup>Sokhandan@tabrizu.ac.ir

Received: 28 October 2023	Revised: 9 December 2023	Accepted: 9 December 2023	
	Revised. 7 December 2025	Theophola: 7 December 2023	

#### Abstract

Plant viruses may behave differently in glasshouse than in nature, especially those that are naturally transmitted by vector. Biological assays, as the oldest and still used virus detection methods, involve inoculation of host plant and monitoring symptoms in glass- or green-house. While maintaining Peanut stunt virus (PSV) in glasshouse we came across with symptom attenuation of PSV strain B (PSV-B) in Nicotiana benthamiana after eight successive passages. To determine if any changes have occurred in the PSV-B genome, the virus particles were purified from the plant and subjected to RNA extraction with phenol/ chloroform to remove the virus coat protein (CP), and followed by precipitation with ethanol to purify the virus RNAs. Then, electrophoresis of the virus RNAs on agarose gel showed that the RNA3 component of the PSV-B isolate was longer than that in the original reference PSV-B, suggesting occurrence of insertion(s) in the RNA3. To confirm this observation, the full length cDNA corresponding to the RNA3 was synthesized by RT-PCR with the use of the 5' and 3' terminal primers which were designed according to sequences of the PSV RNA3 terminal ends (accession PSU31366). The RT-PCR product was subjected to dideoxy cycle sequencing and the sequence data was compared with the corresponding PSV RNA3 sequences. This revealed occurrence of a 183- nucleotide repeat at the 3' untranslated region of the RNA3 and suggested an association between this mutation (repeat) and the symptom attenuation. This emphasizes that in glasshouse studies, sequential passages of a virus can lead to emergence of mutants. This observation also has implication as to plant protection because the mutated variant may be used in cross protection.

Keywords: PSV, attenuation, duplication, mutation, Cucumovirus, Bromoviridae

#### چكىدە

ویروسهای گیاهی، بویژه آنهایی که در طبیعت با ناقل منتقل می شوند، در گلخانه ممکن است متفاوت از محیط بیرون عمل کنند. آزمونهای زیستی به عنوان قدیمی ترین روشهای ردیابی ویروس که هنوز هم مورد استفاده قرار می گیرند شامل مایه زنی گیاه میزبان و بررسی بروز علایم در گلخانه یا آزمایشگاه می باشد. به هنگام نگهداری ویروس کوتولگی بادام زمینی ((Peanu stunt virus (PSV)) در گلخانه با علایم تضعیف شدهٔ نژاد ب پس از هشت بار پاساژ در گیاه تنباکو (*Nicotiana benthamiana*) مواجه شدیم. برای تعیین اینکه آیا تغییراتی در ژنوم جدایهٔ ب بوجود آمده است ذرات ویروس از گیاه آلوده تخلیص و آر ان ای از ذرات ویروس با استفاده از تیمار با فنول/ کلروفرم استخراج گردید تا پروتئین پوششی ویروس حذف شود و به نبال آن ترسیب با اتانول انجام گرفت تا آر ان ای ویروس مورد تخلیص قرار گیرد. آنگاه الکتروفورز آر ان ای های ویروسی روی ژل آگاروز نشان داد که قطعهٔ آر ان ای ۳ (KNA) نژاد BVP بزرگتر از قطعهٔ مشابه در جدایهٔ مرجع این نژاد می باشد که حکایت از بوجود آمدن نوکلئوتیدهای مضاعف درج شده در قطعه مورد نظر را داشت. برای تأیید این مشاهدات، CDA منامی ویروسی روی ژل آگاروز نشان داد که قطعهٔ آر ان ای ۳ (KNA) نژاد BVP ترادفهای انتهایی RNA3 (رس شمار 2016) طراحی شده بودند. قطعهٔ حاصل از RNP مراعف در ادف یا بوش ترادفهای انتهای داده این نژاد می باشد که حکایت از بوجود آمدن نوکلئوتیدهای مضاعف درج شده در قطعه مورد نظر را داشت. برای تأیید این مشاهدات، CPA من نژاد می از RNA از طریق RNA با آغاز گرهای انتهای '۵ و '۳ ساخته شد که بر اساس برادفهای انتهایی RNA3 (رس شمار 2016) طراحی شده بودند. قطعهٔ حاصل از RNP PS مورد ترادفیایی با روش "ترادف یا بی چرخهای دی داکسی" قرار داده شد و داده های حامل و RNA تعهای کام و '۳ ساخته شد که بر اساس در ترادن می انتهای دی ماله داده شاده و داده می حاصله مورد مقایسه با ترادفهوای RNA3 بود و درادفیایی با روش "ترادف یا بی رای و ترادی این بررسی آسکار نمود (تکرار) و تضعیف علایم بود. نتایج این تحقیق تأکید بر این دارد که در مطالعات گلانه یای بارازهای پی در پی ویروس منور هانی دواریانت های جهش یافتههای ویروسی می شود. این مشاهدات همچنین در رابطه با حفاظت گیاه نیز دارای پیآمد می باشد برای اینکه واریانت می های به می می شدق و می می می شر برای اینکه واریانت های

**کلمات کلیدی**: ویروس کوتولگی بادام زمینی، تضعیف، دوبله شدن، جهش، کوکوموویروس، بروموویریده

How to cite:

Sokhandan Bashir N, 2024. *Peanut stunt virus* symptom attenuation is associated with an unusual mutation in the virus genome. *Journal of Applied Research in Plant Protection* 13 (2): 159–164.

Plant viruses may behave differently in glasshouse than in nature. A biological assay is based on inoculation of host plant with viral inoculum and monitoring symptoms in glass- or green-house. Peanut stunt virus (PSV) is a member of the genus Cucumovirus in the family Bromoviridae. This genus also encompasses Cucumber mosaic virus (CMV) (e.g., Rakhshandehroo et al. 2021) with the broadest host range amongst plant viruses. It is important on plants especially on legumes as it causes economical crop losses. PSV is transmitted by aphids, seed and in glasshouse by mechanical inoculation of infected sap.

PSV is a single-stranded positive-sense RNA virus. A full description of *Bromoviridae* has been published by Bujarski (2021). Accordingly, PSV possesses three genomic fragments (tripartite) and exists as three particles (triparticulate). RNA1 and RNA2 code for 1a and 2a proteins, respectively, both being components of RNA-dependent RNA polymerase (RdRp). The earlier contains the so-called signatures methyl transferase and helicase

domains whereas the latter carries the GDD domain. There is also a small overlapping open reading frame (ORF) on RNA2 coding for 2b protein that acts as a viral suppressor of RNA silencing (VSR) and it is also required for longdistance movement of the virus through phloem. The virus RNA3 is discistronic, i.e. containing two ORFs coding for the virus movement protein (MP) and coat protein (CP), from 5' to 3' direction. There is an intergenic region between these two ORFs which contains a promoter for the synthesis of the CP subgenomic RNA known as sgRNA4. Not to mention that the 2b protein is also expressed via a subgenomic RNA namely sgRNA4A. However, the other proteins including 1a, 2a and MP are translated directly from the virus genomic RNAs. In addition, all the genomic RNAs of PSV possess end-groups, cap and tRNA-like structures at the 5' and 3' ends, respectively, which are believed to contribute to stability of the RNA. The tRNA-like structure (TLS) is believed to act as a primer for synthesis of complementary RNA strand during replication of the virus.

160

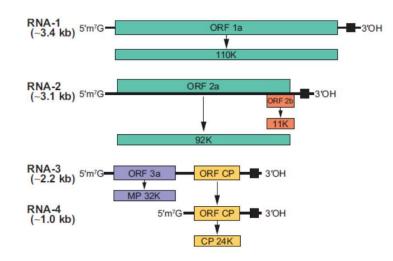


Figure 1. Genome organization of PSV, Courtesy of King et al. (2011).

There is evidence showing that under glasshouse conditions viruses can go under greater mutations than the normal mutation rate of virus that occur in nature (e.g., Rodríguez-Cerezo *et al.* 1991). This is especially true when plant viruses

that are transmitted by vectors in nature are propagated by infected sap and preserved actively in glasshouse. Also, occurrence of a repeat in the virus genome and attenuation of virus has been reported for *Japanese encephalitis virus* (JEV).





The aim of this study was to look at RNA3 sequence of an attenuated variant of PSV-B to explore any changes may have occurred in it.

## Materials and methods

## Plant inoculations and virus purification

PSV-B was maintained in Nicotiana i.e., benthamiana successively. when the inoculated plant became older, leaf material from such a plant was subjected to sap extraction and inoculation on a 6-leaf-stage N. benthamiana plant. The extraction was prepared in 0.1 M potassium phosphate buffer pH 7.4 and rubbed with a gloved carborundum-dusted hand on leaves. The inoculated leaves were washed with spray water 10 min after inoculation and the plants were kept in glasshouse and the development of symptoms was monitored on an every-other-day basis up until 2 weeks from inoculation.

The attenuated variant was purified according to Ghabrial *et al.* (1977) and the purified preparation was subjected to phenol-chloroform extraction to release viral RNA, and followed by precipitation by ethanol. The released RNAs were run on a low-melting agarose gel and the RNA3 was purified from gel.

# cDNA synthesis, cloning and sequence analysis

The cDNA library representing RNA3 from attenuated PSV-B was synthesized using components of the Amersham cDNA synthesis kit. Poly(A) tail was added enzymically to the RNA3 by treatment with poly(A) polymerase (Sippel 1973) and synthesis of first strand cDNA was primed with  $oligo(dT)_{18}$ . The second strand was synthesized according to Gubler and Hoffman (1983). Double-stranded (ds) cDNA was bluntended with T4 DNA polymerase and ligated into SmaI-linearized pUC119. Selection of ampicillinresistant cDNA clones containing inserts was made by blue/ white colony screening on X-Gal/IPTG

medium (Green & Sambrook, 2012).

Multiple independent cDNA clones of appropriate size were used for sequencing by dideoxy cycle sequencing method (Sanger 1977). At least two independent clones were sequenced from both orientations for each region of the cDNAs. BioEdit software (Hall 1999) was used to align and compare nucleotide (nt) and deduced amino acid sequence identities (and amino acid sequence similarities) between RNA3s of the attenuated variant of PSV-B and previously reported PSV-B sequences.

## RNA secondary structure analysis

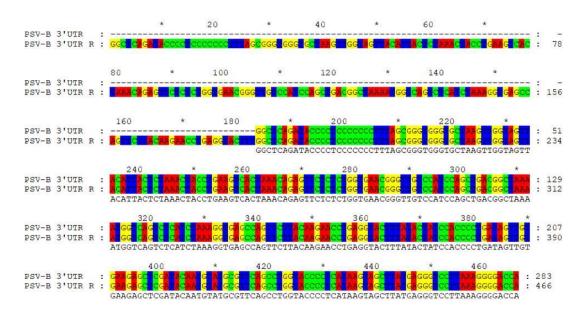
The sequences for 3'UTR right after the CP region respective to nucleotides 1888-2161 (accession PSU31366) containing the 183-nucleotide repeat (1888-2069) or lacking the repeat (ordinary 3'UTR sequence) were separately subjected to RNAfold Web Server (Lorenz *et al.* 2011) with the default settings.

## Results

The symptoms with so-called wildtype PSV-B included severe mosaic, curling of leaf edges, and stunting whereas the attenuated PSV-B exhibited only mild mosaic.

Electrophoresis of extracted genomic RNAs from particles of attenuated PSV-B revealed that its RNA3 was larger than that of wildtype (non mutated) PSV-B. By cloning and subjecting the RNA3 cDNA to sequencing and sequence analysis it was shown that there was a 183-nt repeat at the 3'UTR (Figure 2). When the 3' UTR region sequence from the attenuated and normal PSV-B were subjected to secondary structure analysis at RNAfold web server it came out that these two variants of PSV-B had quite different structures so that the repeated 3'UTR from the attenuated variant was much more structured compared to the normal strain (Figure 3).





**Figure 2.** An alignment generated by GeneDoc (Nicholas & Nicholas 1997) representing 3'UTR of PSV-B RNA3 from normal strain (PSV-B 3'UTR) and attenuated variant (PSV-B 3'UTR R). The repeated 183 nt stretch does not exist in the normal strain.

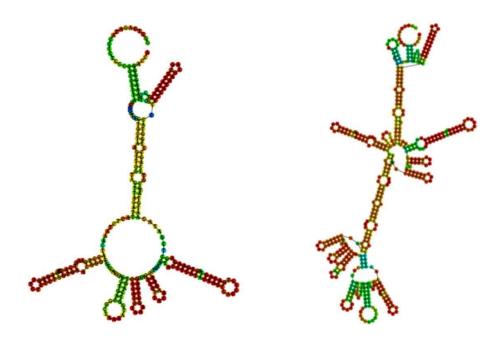


Figure 3. Secondary structures at the 3'UTR of PSV-B RNA, left: normal strain, right: attenuated variant with a 183 nt repeat.

#### Discussion

In this study a variant of PSV-B with attenuated symptoms on *N. benthamiana* was subjected to sequencing and RNA secondary structure analyses. The attenuated variant exhibited a 3'UTR region crowded with several additional stem loops (Figure 3) compared to that

of the ordinary strain of PSV-B. This cucumovirus possesses TLS at the 3'UTR. The significance of TLS for virus genome translation and replication have been reported for *Brome mosaic virus* (BMV), as another member of *Bromoviridae*, and also for *Turnip yellow mosaic virus* (TYMV) of *Tymoviridae* (Bastin & Hall 1976; Dreher 1999 cited by Rao & Kao 2015). It has been demonstrated that the regulation of BMV RNAs translation by the TLS is possibly done by helping to recruit ribosomes to provide efficient translation and to regulate the timing of translation and replication (Barends et al. 2004). Moreover, it has been reported that mutation at the 3' UTR of the potyvirus Tobacco vein mottle virus (TVMV) is associated with attenuation of the virus symptom. Putting together all these findings, it can be suggested that occurrence of the 183-nt repeat in PSV-B 3'UTR might interfere with the replication and/ or translation of PSV. Accordingly, the TLS at 3'UTR involves with the virus RNA polymerase to synthesize the opposite RNA strand. But, by the occurrence of further structures at the PSV-B 3'UTR as a result of the repeat, the association of TLS with the enzyme may somehow be compromised so that less virus protein products are produced. In studies with JEV (Zhang et al. 2022) and Tobacco vein mottling virus (TVMV) (Rodríguez-Cerezo et al. 1991) it has come out that virus quantity in the plant infected with the attenuated variant is not significantly reduced in comparison with nonattenuated variants. Whether or not this is the case for the PSV-B remains to be answered by further investigation. However, occurrence of the further structures at the 3' UTR and the symptom attenuation seems to be associated. This study signifies a consequence of repeated passages of plant virus in glasshouse which is manifested as attenuation of symptoms and occurrence of

# References

- Barends S, Rudinger-Thirion J, Florentz C, Giege R, Pleij CW, Kraal B, 2004. tRNA-like structure regulates translation of Brome mosaic virus RNA. *Journal of Virology* 78: 4003–4010.
- Bastin M, Hall TC, 1976. Interaction of elongation factor 1 with aminoacylated brome mosaic virus and tRNA's. *Journal of Virology* 20: 117–122.
- Bujarski JJ, 2021. Bromoviruses (*Bromoviridae*). Encyclopedia of Virology 3: 260–267. doi:

mutation in the virus genome. Such structural changes occurring in the non-translated region further emphasize the importance of the UTRs in virus activity. They do not code for proteins but directly affect protein synthesis of virus through cooperation with virus replicase or even possibly host replication enzyme(s). Therefore, in order to maintain virus in a stable state in terms of its genome integrity, especially viruses that are transmitted by vectors (i.e., aphids) in nature, they should not be subjected to serial mechanical passages in glasshouse.

It is also noteworthy that successive passages have been used to obtain mild strains for cross protection which could be regarded as a beneficial aspect of long term maintenance of virus in host plant. For instance, a mild strain of *Zucchini yellow mosaic virus* (ZYMV) known as strain wk has been obtained for cross protection (Lecoq & Raccah 2001).

# Abbreviations

PSV = Peanut stunt virus; RdRp = RNAdependent RNA polymerase; TLS = t-RNA like structure; JEV = Japanese encephalitis virus; UTR=untranslated region; nt = nucleotide; BMV = Brome mosaic virus; TYMV = Turnip yellow mosaic virus; TVMV = Tobacco vein mottle virus; ZYMV = Zucchini yellow mosaic virus

Acknowledgement- Part of this work was performed in late Professor S. A. Ghabrial's lab at University of Kentucky.

10.1016/B978-0-12-809633-8.21563-X. Epub 2021 Mar 1. PMCID: PMC7307136.

- Dreher TW, 1999. Functions of the 3'-untranslated regions of positive strand RNA viral genomes. *Annual Review of Phytopathology* 37: 151–174.
- Ghabrial SA, Pickard CM, Stuckey RE, 1977. Identification and distribution of virus diseases of soybean in Kentucky. *Plant Disease Report* 61: 690–694.
- Green MR, Sambrook J, 2012. Molecular Cloning: A Laboratory Manual. 4<sup>th</sup> Edition. Cold Spring Harbor



Laboratory, New York, 2028 pp.

- Gubler U, Hoffman BJ, 1983. A simple and very efficient method for generating cDNA libraries. *Gene* 25: 263–269.
- Hall TA, 1999. Bio Edit: a user-friendly biological sequence alignment editor and analysis program for Windows 95/98/NT. *Nucleic Acids Symposium Series* 41: 95–98.
- King AMQ, Lefkowitz E, Adams MJ, Carstens EB, 2011. Virus taxonomy: ninth report of the International Committee on Taxonomy of Viruses. Elsevier, Oxford, 1327 pp.
- Lecoq H, Raccah B, 2001. Cross-protection: Interactions between strains exploited to control plant virus diseases. In Jeger MJ, Spence NJ (Eds). Biotic Interactions in Plant–Pathogen Associations. CABI Publishing, Oxon-New York, pp. 177–192.
- Lorenz R, Bernhart SH, Höner zu, Siederdissen C, Tafer
  H, Flamm C, Stadler PF, Hofacker IL, 2011.
  "ViennaRNA Package 2.0". Algorithms for Molecular Biology 6: 26.
- Nicholas KB, Nicholas HBJ, 1997. GeneDoc: a tool for editing and annotating multiple sequence alignments. *Distributed by the author*. http://www.psc.edu/biomed/genedoc. 1997.
- Rakhshandehroo F, Pazooki Z, Rezaee S, 2021. The effect of mirabilis antiviral protein (MAP) in

infections by Cucumber mosaic virus (CMV) and Potato virus Y (PVY) in *Nicotiana benthamiana* plants under greenhouse condition. *Journal of Applied Research in Plant Protection* 11: 51–64. DOI: https://dx.doi.org/10.22034/arpp.2021.15402

- Rao ALN, Kao CC, 2015. The brome mosaic virus 3' untranslated sequence regulates RNA replication, recombination, and virion assembly. *Virus Research* 206: 46–52.
- Rodríguez-Cerezo E, Klein PG, Shaw JG, 1991. A determinant of disease symptom severity is located in the 3'-terminal noncoding region of the RNA of a plant virus. *Proceedings of National Academy of Sciences*, USA. 88: 9863–7. doi: 10.1073/pnas.88.21.9863.
- Sanger F, Air GM, Barrell BG, Brown NL, Coulson AR, *et al.*, 1977. "Nucleotide sequence of bacteriophage φX174 DNA". *Nature* 265: 687–695.
- Sippel AE, 1973. Purification and characterization of adenosine triphosphate-ribonucleic acid adenyl transferase from *Escherichia coli*. *European Journal of Biochemistry* 37: 31–40.
- Zhang QY, Liu SQ, Li XD, Li JQ, Zhang YN, et al., 2022. Sequence duplication in 3' UTR modulates virus replication and virulence of Japanese encephalitis virus. *Emerging Microbes & Infections* 11: 123–135, DOI: 10.1080/22221751.2021.2016354.



This is an open access article under the CC BY NC license (https://creativecommons .org/licenses/by-nc/2.0/)